#### **Small Commercial**

Non-Residential Generation Rates and Generation Service Cost Comparison

SVCE Rate Schedule	Time of Use Period		SVCE eneration Rates <sup>1</sup>	SVCE eneration Service <sup>2</sup>	 PG&E eneration Service <sup>3</sup>	Notes <u>Commercial EV</u> <u>Lighting</u> <u>Large Commercial</u>
A-1-A	Summer (May-Oct)	\$	0.15726	\$ 0.16109	\$ 0.16780	Rates applicable to all usage throughout the season
	Winter (Nov-Apr)	\$	0.11873	\$ 0.12256	\$ 0.12767	Rates applicable to all usage throughout the season
A-1-B	Summer (May-Oct)	T .				
	PEAK	\$	0.16003	\$ 0.16386	\$ 0.17069	12 Noon to 6 P.M. Monday through Friday (except holidays)
	PART-PEAK	\$	0.16003	\$ 0.16386	\$ 0.17069	8:30 A.M. to 12 Noon and 6 P.M. to 9:30 P.M. Monday through Friday (except holidays)
	OFF-PEAK	\$	0.13631	\$ 0.14014	\$ 0.14598	9:30 P.M. to 8:30 A.M. Monday through Friday, all day Saturday and Sunday, holidays
	Winter (Nov-Apr)					
	PART-PEAK	\$	0.13051	\$ 0.13434	\$ 0.13994	8:30 A.M. to 9:30 P.M. Monday through Friday (except holidays)
	OFF-PEAK	\$	0.12996	\$ 0.13379	\$ 0.13936	9:30 P.M. to 8:30 A.M. Monday through Friday, all day Saturday and Sunday, holidays

#### Summer (Jun-Sep) B-1

PEAK	\$ 0.19920	\$ 0.20303	\$ 0.21149	4:00 p.m. to 9:00 p.m.; Every day, including weekends and holidays
PART-PEAK	\$ 0.15194	\$ 0.15577	\$ 0.16226	2:00 p.m. to 4:00 p.m. and 9:00 p.m. to 11:00 p.m.; Every day, including weekends and holidays
OFF-PEAK	\$ 0.13197	\$ 0.13580	\$ 0.14146	All other hours
Winter (Oct-May)				
PEAK	\$ 0.14616	\$ 0.14999	\$ 0.15624	4:00 p.m. to 9:00 p.m.; Every day, including weekends and holidays
OFF-PEAK	\$ 0.13069	\$ 0.13452	\$ 0.14013	All other hours
SUPER OFF-PEAK	\$ 0.11493	\$ 0.11876	\$ 0.12371	9:00 a.m. to 2:00 p.m.; Every day in March, April, and May only



**Quick Access to Rates** 

**Medium Commercial Stand By** 

**Agriculture** 

**Small Commercial** 



#### **Small Commercial**

Non-Residential Generation Rates and Generation Service Cost Comparison

SVCE Rate Schedule	Time of Use Period	SVCE Generation Rates <sup>1</sup>	SVCE Generation Service <sup>2</sup>	PG&E Generation Service <sup>3</sup>	Notes
A-6	Summer (May-Oct)				
	PEAK	\$ 0.17151	\$ 0.17534	\$ 0.18265	12 Noon to 6 P.M. Monday through Friday (except holidays)
	PART-PEAK	\$ 0.17151	\$ 0.17534	\$ 0.18265	8:30 A.M. to 12 Noon and 6 P.M. to 9:30 P.M. Monday through Friday (except holidays)
	OFF-PEAK	\$ 0.13911	\$ 0.14294	\$ 0.14890	9:30 P.M. to 8:30 A.M. Monday through Friday, all day Saturday and Sunday, holidays
	Winter (Nov-Apr)				
	PART-PEAK	\$ 0.13011	\$ 0.13394	\$ 0.13952	8:30 A.M. to 9:30 P.M. Monday through Friday (except holidays)
	OFF-PEAK	\$ 0.12943	\$ 0.13326	\$ 0.13881	9:30 P.M. to 8:30 A.M. Monday through Friday and all day Saturday and Sunday, holidays

#### **B-6** Summer (Jun-Sep)

PEAK	\$ 0.28733	\$ 0.29116	\$ 0.30329	4:00 p.m. to 9:00 p.m.; Every day, including weekends and holidays
OFF-PEAK	\$ 0.12420	\$ 0.12803	\$ 0.13336	All other hours

### Winter (Oct-May)

PEAK	\$ 0.15253	\$ 0.15636	\$ 0.16287	4:00 p.m. to 9:00 p.m.; Every day, including weekends and holidays
OFF-PEAK	\$ 0.11456	\$ 0.11839	\$ 0.12332	All other hours
SUPER OFF-PEAK	\$ 0.07992	\$ 0.08375	\$ 0.08724	9:00 a.m. to 2:00 p.m.; Every day in March, April, and May only

## **Medium Commercial**



SVCE Rate Schedule	Time of Use Period		SVCE eneration Rates <sup>1</sup>	SVCE eneration Service <sup>2</sup>	PG&E eneration Service <sup>3</sup>	Notes
A-10-A	Summer (May-Oct)	\$	0.15722	\$ 0.16126	\$ 0.16798	Rates applicable to all usage throughout the season
	SUMMER MAX (kW)	\$	-	\$ -	\$ -	
	Winter (Nov-Apr)	\$	0.13633	\$ 0.14037	\$ 0.14622	Rates applicable to all usage throughout the season
A-10-B	Summer (May-Oct)	ı				
	PEAK	\$	0.17011	\$ 0.17415	\$ 0.18141	12 Noon to 6 P.M. Monday through Friday (except holidays)
	PART-PEAK	\$	0.17011	\$ 0.17415	\$ 0.18141	8:30 A.M. to 12 Noon and 6 P.M. to 9:30 P.M. Monday through Friday (except holidays)
	OFF-PEAK	\$	0.14440	\$ 0.14844	\$ 0.15463	9:30 P.M. to 8:30 A.M. Monday through Friday, all day Saturday and Sunday, holidays
	SUMMER MAX (kW)	\$	-	\$ -	\$ -	
	Winter (Nov-Apr)					
	PART-PEAK	\$	0.13688	\$ 0.14092	\$ 0.14679	8:30 A.M. to 9:30 P.M. Monday through Friday (except holidays)
	OFF-PEAK	\$	0.13620	\$ 0.14024	\$ 0.14608	9:30 P.M. to 8:30 A.M. Monday through Friday, all day Saturday and Sunday, holidays
A-10-B-P	Summer (May-Oct)					
	PEAK	\$	0.15520	\$ 0.15924	\$ 0.16587	12 Noon to 6 P.M. Monday through Friday (except holidays)
	PART-PEAK	\$	0.15520	\$ 0.15924	\$ 0.16587	8:30 A.M. to 12 Noon and 6 P.M. to 9:30 P.M. Monday through Friday (except holidays)
	OFF-PEAK	\$	0.13089	\$ 0.13493	\$ 0.14055	9:30 P.M. to 8:30 A.M. Monday through Friday, all day Saturday and Sunday, holidays
	SUMMER MAX (kW)	\$	-	\$ -	\$ -	
	Winter (Nov-Apr)					
	PART-PEAK	\$	0.12376	\$ 0.12780	\$ 0.13313	8:30 A.M. to 9:30 P.M. Monday through Friday (except holidays)
	OFF-PEAK	\$	0.12312	\$ 0.12716	\$ 0.13246	9:30 P.M. to 8:30 A.M. Monday through Friday, all day Saturday and Sunday, holidays

#### **Medium Commercial**

Non-Residential Generation Rates and Generation Service Cost Comparison



SVCE Rate Schedule	Time of Use Period	SVCE eneration Rates <sup>1</sup>	SVCE eneration Service <sup>2</sup>	Ge	PG&E neration ervice <sup>3</sup>	Notes
A-10-B-T	Summer (May-Oct)					
	PEAK	\$ 0.13593	\$ 0.13997	\$	0.14580	12 Noon to 6 P.M. Monday through Friday (except holidays)
	PART-PEAK	\$ 0.13593	\$ 0.13997	\$	0.14580	8:30 A.M. to 12 Noon and 6 P.M. to 9:30 P.M. Monday through Friday (except holidays)
	OFF-PEAK	\$ 0.11226	\$ 0.11630	\$	0.12115	9:30 P.M. to 8:30 A.M. Monday through Friday, all day Saturday and Sunday, holidays
	SUMMER MAX (kW)	\$ -	\$ -	\$	-	
	Winter (Nov-Apr)					
	PART-PEAK	\$ 0.10531	\$ 0.10935	\$	0.11391	8:30 A.M. to 9:30 P.M. Monday through Friday (except holidays)
	OFF-PEAK	\$ 0.10468	\$ 0.10872	\$	0.11325	9:30 P.M. to 8:30 A.M. Monday through Friday, all day Saturday and Sunday, holidays

#### **B-10-S** Summer (Jun-Sep)

PEAK	\$ 0.22430	\$ 0.22834	\$ 0.23785	4:00 p.m. to 9:00 p.m.; Every day, including weekends and holidays
PART-PEAK	\$ 0.16507	\$ 0.16911	\$ 0.17616	2:00 p.m. to 4:00 p.m. and 9:00 p.m. to 11:00 p.m.; Every day, including weekends and holidays
OFF-PEAK	\$ 0.13381	\$ 0.13785	\$ 0.14359	All other hours
Winter (Oct-May)				
PEAK	\$ 0.16857	\$ 0.17261	\$ 0.17980	4:00 p.m. to 9:00 p.m.; Every day, including weekends and holidays
OFF-PEAK	\$ 0.13451	\$ 0.13855	\$ 0.14432	All other hours
SUPER OFF-PEAK	\$ 0.09962	\$ 0.10366	\$ 0.10798	9:00 a.m. to 2:00 p.m.; Every day in March, April, and May only

#### **Medium Commercial**

Non-Residential Generation Rates and Generation Service Cost Comparison

\$ 0.06922

\$ 0.07326

SVCE Rate Schedule	Time of Use Period	SVCE eneration Rates <sup>1</sup>	SVCE eneration Service <sup>2</sup>	PG&E neration service <sup>3</sup>	Notes
B-10-P	Summer (Jun-Sep)				
	PEAK	\$ 0.20758	\$ 0.21162	\$ 0.22044	4:00 p.m. to 9:00 p.m.; Every day, including weekends and holidays
	PART-PEAK	\$ 0.15160	\$ 0.15564	\$ 0.16213	2:00 p.m. to 4:00 p.m. and 9:00 p.m. to 11:00 p.m.; Every day, including weekends and holidays
	OFF-PEAK	\$ 0.12201	\$ 0.12605	\$ 0.13130	All other hours
	Winter (Oct-May)				
	PEAK	\$ 0.15513	\$ 0.15917	\$ 0.16580	4:00 p.m. to 9:00 p.m.; Every day, including weekends and holidays
	OFF-PEAK	\$ 0.12284	\$ 0.12688	\$ 0.13217	All other hours
	SUPER OFF-PEAK	\$ 0.08796	\$ 0.09200	\$ 0.09583	9:00 a.m. to 2:00 p.m.; Every day in March, April, and May only

SILICON VALLEY CLEAN ENERGY

#### B-10-T Summer (Jun-Sep)

SUPER OFF-PEAK

<b>Summer</b> (Jun-Sep)				
PEAK	\$ 0.18655	\$ 0.19059	\$ 0.19853	4:00 p.m. to 9:00 p.m.; Every day, including weekends and holidays
PART-PEAK	\$ 0.13208	\$ 0.13612	\$ 0.14179	2:00 p.m. to 4:00 p.m. and 9:00 p.m. to 11:00 p.m.; Every day, including weekends and holidays
OFF-PEAK	\$ 0.10321	\$ 0.10725	\$ 0.11172	All other hours
Winter (Oct-May)				
PEAK	\$ 0.13562	\$ 0.13966	\$ 0.14548	4:00 p.m. to 9:00 p.m.; Every day, including weekends and holidays
OFF-PEAK	\$ 0.10410	\$ 0.10814	\$ 0.11265	All other hours

0.07631 9:00 a.m. to 2:00 p.m.; Every day in March, April, and May only

#### **Medium Commercial**

Non-Residential Generation Rates and Generation Service Cost Comparison



SVCE Rate Schedule	Time of Use Period	Ge	SVCE neration Rates <sup>1</sup>	SVCE eneration Service <sup>2</sup>	Ger	PG&E neration ervice <sup>3</sup>	Notes	
BEV1	Summer/Winter							
	PEAK	\$	0.28178	\$ 0.28524	\$	0.29712	4:00 p.m. to 9:00 p.m.; Every day, including weekends and holidays	
	OFF-PEAK	\$	0.10652	\$ 0.10998	\$	0.11456	2:00 p.m. to 4:00 p.m. and 9:00 p.m. to 9:00 a.m.; Every day, including weekends and holidays	
	SUPER OFF-PEAK	\$	0.08214	\$ 0.08560	\$	0.08917	All other hours; Every day, including weekends and holidays	

#### BEV2S Summer/Winter

PEAK	\$ 0.29981	\$ 0.30361	\$ 0.31626	4:00 p.m. to 9:00 p.m.; Every day, including weekends and holidays
OFF-PEAK	\$ 0.10458	\$ 0.10838	\$ 0.11290	2:00 p.m. to 4:00 p.m. and 9:00 p.m. to 9:00 a.m.; Every day, including weekends and holidays
SUPER OFF-PEAK	\$ 0.08020	\$ 0.08400	\$ 0.08750	All other hours; Every day, including weekends and holidays

#### BEV2P Summer/Winter

PEAK	\$ 0.28984	\$ 0.29364	\$ 0.30588	4:00 p.m. to 9:00 p.m.; Every day, including weekends and holidays
OFF-PEAK	\$ 0.10170	\$ 0.10550	\$ 0.10990	2:00 p.m. to 4:00 p.m. and 9:00 p.m. to 9:00 a.m.; Every day, including weekends and holidays
SUPER OFF-PEAK	\$ 0.07847	\$ 0.08227	\$ 0.08570	All other hours; Every day, including weekends and holidays

**SVCE Rate** 

Schedule

E-19-S

#### **Large Commercial**

SVCE

Generation

Service<sup>2</sup>

\$ 0.11262

\$ 0.11262

\$ 0.10689

13.27

13.27

\$

\$

Non-Residential Generation Rates and Generation Service Cost Comparison

\$

\$

\$

\$

\$

SVCE

Generation

Rates<sup>1</sup>


0.10882

0.10882

0.10309

13.27

13.27



# PEAK (kW)

PEAK

PART-PEAK

OFF-PEAK

PART-PEAK (kW)
Winter (Nov-Apr)

Time of Use

Period

Summer (May-Oct)

PART-PEAK	\$ 0.10060	\$ 0.10440	\$ 0.10875	8:30 a.m. to 9:30 p.m. Monday through Friday (e
OFF-PEAK	\$ 0.09992	\$ 0.10372	\$ 0.10804	9:30 p.m. to 8:30 a.m. Monday through Friday,

\$

\$

PG&E Generation

Service<sup>3</sup>

0.11731

0.11731

0.11134

13.82

13.82

Notes

#### E-19-P Summer (May-Oct)

PEAK	\$ 0.09696	\$ 0.10076	\$ 0.10496	12:00 noon to 6:00 p.m. Monday through Friday (except holidays)
PART-PEAK	\$ 0.09696	\$ 0.10076	\$ 0.10496	8:30 a.m. to 12:00 noon Monday through Friday AND 6:00 p.m. to 9:30 p.m. Monday through Friday (except holidays)
OFF-PEAK	\$ 0.09147	\$ 0.09527	\$	9:30 p.m. to 8:30 a.m. Monday through Friday, and All day Saturday, Sunday, and holidays
PEAK (kW)	\$ 11.66	\$ 11.66	\$ 12.15	
PART-PEAK (kW)	\$ 11.66	\$ 11.66	\$ 12.15	

#### Winter (Nov-Apr)

PART-PEAK	\$ 0.08910	\$ 0.09290	\$ 0.09677	8:30 a.m. to 9:30 p.m. Monday through Friday (except holidays)
OFF-PEAK	\$ 0.08846	\$ 0.09226	\$ บบๆกาบ	9:30 p.m. to 8:30 a.m. Monday through Friday, All day Saturday, Sunday, and holidays

# **Large Commercial**

SVCE Rate Schedule	Time of Use Period	SVCE eneration Rates <sup>1</sup>	SVCE eneration Service <sup>2</sup>	Gene	G&E eration rvice <sup>3</sup>	Notes
E-19-T	Summer (May-Oct)					
	PEAK	\$ 0.08685	\$ 0.09065	\$ (	0.09443	12:00 noon to 6:00 p.m. Monday through Friday (except holidays)
	PART-PEAK	\$ 0.08685	\$ 0.09065	\$ (		8:30 a.m. to 12:00 noon Monday through Friday AND 6:00 p.m. to 9:30 p.m. Monday through Friday (except holidays)
	OFF-PEAK	\$ 0.08142	\$ 0.08522	\$ (	11 118877	9:30 p.m. to 8:30 a.m. Monday through Friday, and All day Saturday, Sunday, and holidays
	PEAK (kW)	\$ 12.89	\$ 12.89	\$	13.43	
	PART-PEAK (kW)	\$ 12.89	\$ 12.89	\$	13.43	
	Winter (Nov-Apr)					
	PART-PEAK	\$ 0.07909	\$ 0.08289	\$ (	0.08634	8:30 a.m. to 9:30 p.m. Monday through Friday (except holidays)
	OFF-PEAK	\$ 0.07845	\$ 0.08225	\$ (		9:30 p.m. to 8:30 a.m. Monday through Friday, All day Saturday, Sunday, and holidays
E-19-R-S	Summer (May-Oct)					
	PEAK	\$ 0.16642	\$ 0.17022	\$ (	0.17731	12:00 noon to 6:00 p.m. Monday through Friday (except holidays)
	PART-PEAK	\$ 0.16642	\$ 0.17022	\$ (		8:30 a.m. to 12:00 noon Monday through Friday AND 6:00 p.m. to 9:30 p.m. Monday through Friday (except holidays)
	OFF-PEAK	\$ 0.13459	\$ 0.13839	\$ (		9:30 p.m. to 8:30 a.m. Monday through Friday, and All day Saturday, Sunday, and holidays
	Winter (Nov-Apr)					
	PART-PEAK	\$ 0.13211	\$ 0.13591	\$ (	0.14157	8:30 a.m. to 9:30 p.m. Monday through Friday (except holidays)
	OFF-PEAK	\$ 0.13143	\$ 0.13523	\$ (		9:30 p.m. to 8:30 a.m. Monday through Friday, All day Saturday, Sunday, and holidays



# **Large Commercial**



SVCE Rate Schedule	Time of Use Period	SVCE Generat Rates	ion	SVCE Generation Service <sup>2</sup>	PG&E Generation Service <sup>3</sup>	Notes
E-19-R-P	Summer (May-Oct)					
	PEAK	\$ 0.14	1756	\$ 0.15136	\$ 0.15767	12:00 noon to 6:00 p.m. Monday through Friday (except holidays)
	PART-PEAK	\$ 0.14	1756	\$ 0.15136	\$ 0.15767	8:30 a.m. to 12:00 noon Monday through Friday AND 6:00 p.m. to 9:30 p.m. Monday through Friday (except holidays)
	OFF-PEAK	\$ 0.11	.939	\$ 0.12319	\$ 0.12832	9:30 p.m. to 8:30 a.m. Monday through Friday, and All day Saturday, Sunday, and holidays
	Winter (Nov-Apr)					
	PART-PEAK	\$ 0.11	702	\$ 0.12082	\$ 0.12585	8:30 a.m. to 9:30 p.m. Monday through Friday (except holidays)
	OFF-PEAK	\$ 0.11	637	\$ 0.12017	\$ 0.12518	9:30 p.m. to 8:30 a.m. Monday through Friday, All day Saturday, Sunday, and holidays
E-19-R-T	Summer (May-Oct)					
	PEAK	\$ 0.13	3945	\$ 0.14325	\$ 0.14922	12:00 noon to 6:00 p.m. Monday through Friday (except holidays)
	PART-PEAK	\$ 0.13	3945	\$ 0.14325	\$ 0.14922	8:30 a.m. to 12:00 noon Monday through Friday AND 6:00 p.m. to 9:30 p.m. Monday through Friday (except holidays)
	OFF-PEAK	\$ 0.11	.482	\$ 0.11862	\$ 0.12356	9:30 p.m. to 8:30 a.m. Monday through Friday, and All day Saturday, Sunday, and holidays
	Winter (Nov-Apr)					
	PART-PEAK	\$ 0.11	248	\$ 0.11628	\$ 0.12113	8:30 a.m. to 9:30 p.m. Monday through Friday (except holidays)
	OFF-PEAK	\$ 0.11	185	\$ 0.11565	\$ 0.12047	9:30 p.m. to 8:30 a.m. Monday through Friday, All day Saturday, Sunday, and holidays

SUPER OFF-PEAK

PEAK (kW)

\$

\$

0.03611

1.78

\$ 0.03991

1.78

\$

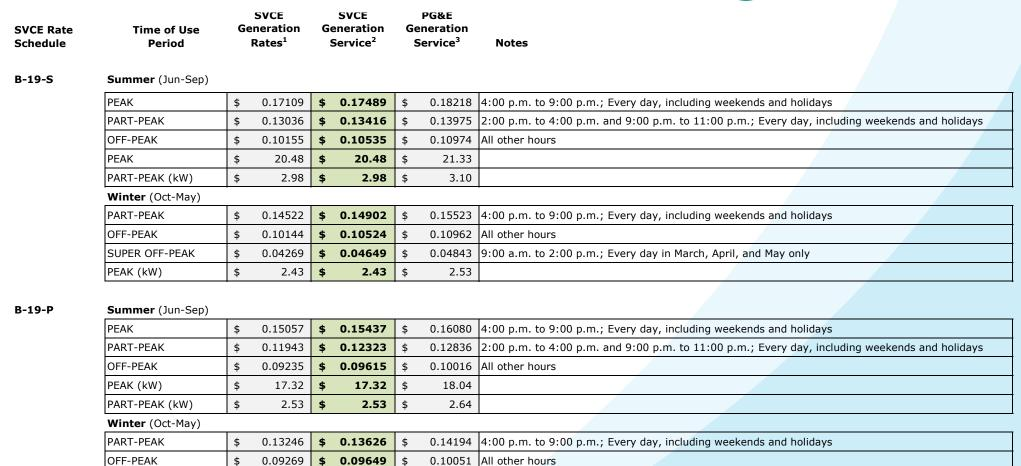
\$

0.04157

1.85

#### **Large Commercial**

Non-Residential Generation Rates and Generation Service Cost Comparison



9:00 a.m. to 2:00 p.m.; Every day in March, April, and May only



### **Large Commercial**

Non-Residential Generation Rates and Generation Service Cost Comparison



SVCE Rate Schedule	Time of Use Period	SVCE eneration Rates <sup>1</sup>	_	SVCE Generation Service <sup>2</sup>		PG&E neration ervice <sup>3</sup>	Notes		
B-19-T	Summer (Jun-Sep)								
	PEAK	\$ 0.13621	\$	0.14001	\$	0.14584	4:00 p.m. to 9:00 p.m.; Every day, including weekends and holidays		
	PART-PEAK	\$ 0.12313	\$	0.12693	\$	0.13222	2:00 p.m. to 4:00 p.m. and 9:00 p.m. to 11:00 p.m.; Every day, including weekends and holidays		
	OFF-PEAK	\$ 0.09530	\$	0.09910	\$	0.10323	All other hours		
	PEAK (kW)	\$ 15.39	\$	15.39	\$	16.03			
	PART-PEAK (kW)	\$ 3.85	\$	3.85	\$	4.01			
	Winter (Oct-May)								
	PART-PEAK	\$ 0.13532	\$	0.13912	\$	0.14492	4:00 p.m. to 9:00 p.m.; Every day, including weekends and holidays		
	OFF-PEAK	\$ 0.09592	\$	0.09972	\$	0.10387	All other hours		
	SUPER OFF-PEAK	\$ 0.03795	\$	0.04175	\$	0.04349	9:00 a.m. to 2:00 p.m.; Every day in March, April, and May only		
	PEAK (kW)	\$ 1.48	\$	1.48	\$	1.54			

#### B-19-R-S / 19-ST-S

# B- Summer (Jun-Sep)

SUPER OFF-PEAK

\$ 0.08522

\$ 0.08902

\$ 0.28679	\$	0.29059	\$	0.30270	4:00 p.m. to 9:00 p.m.; Every day, including weekends and holidays
\$ 0.15664	₩-	0.16044	\$	0.16713	2:00 p.m. to 4:00 p.m. and 9:00 p.m. to 11:00 p.m.; Every day, including weekends and holidays
\$ 0.11968	\$	0.12348	\$	0.12862	All other hours
\$ 0.16024	₩-	0.16404	\$	0.17087	4:00 p.m. to 9:00 p.m.; Every day, including weekends and holidays
\$ 0.11961	\$	0.12341	\$	0.12855	All other hours
\$ \$ \$	\$ 0.15664 \$ 0.11968 \$ 0.16024	\$ 0.15664 <b>\$</b> \$ 0.11968 <b>\$</b> \$ 0.16024 <b>\$</b>	\$ 0.15664 <b>\$ 0.16044</b> \$ 0.11968 <b>\$ 0.12348</b> \$ 0.16024 <b>\$ 0.16404</b>	\$ 0.15664 <b>\$ 0.16044</b> \$ \$ \$ 0.11968 <b>\$ 0.12348</b> \$ \$ \$ 0.16024 <b>\$ 0.16404</b> \$	\$ 0.15664 <b>\$ 0.16044</b> \$ 0.16713 \$ 0.11968 <b>\$ 0.12348</b> \$ 0.12862 \$ 0.16024 <b>\$ 0.16404</b> \$ 0.17087

0.09273 9:00 a.m. to 2:00 p.m.; Every day in March, April, and May only

### **Large Commercial**

Non-Residential Generation Rates and Generation Service Cost Comparison



SVCE Rate Schedule	Time of Use Period	Generation Rates <sup>1</sup>	eration Generation		Generation Service <sup>3</sup>	Notes			
B-19-R-P / I 19-ST-P	Summer (Jun-Sep)								
	PEAK	\$ 0.25962	\$ 0.263	42	\$ 0.27440	4:00 p.m. to 9:00 p.m.; Every day, including weekends and holidays			
	PART-PEAK	\$ 0.14103	\$ 0.144	33	\$ 0.15086	2:00 p.m. to 4:00 p.m. and 9:00 p.m. to 11:00 p.m.; Every day, including weekends and holidays			
	OFF-PEAK	\$ 0.10705	\$ 0.110	35	\$ 0.11547	All other hours			
	Winter (Oct-May)								
	PEAK	\$ 0.14330	\$ 0.147	10	\$ 0.15323	4:00 p.m. to 9:00 p.m.; Every day, including weekends and holidays			
	OFF-PEAK	\$ 0.10716	\$ 0.110	96	\$ 0.11558	All other hours			
	SUPER OFF-PEAK	\$ 0.07277	\$ 0.076	57	\$ 0.07976	9:00 a.m. to 2:00 p.m.; Every day in March, April, and May only			

# **B-19-R-T / B- Summer** (Jun-Sep)

Winter (Oct-May)									
OFF-PEAK	\$	0.10723	\$	0.11103	\$	0.11566	All other hours		
PART-PEAK	\$	0.14770	\$	0.15150	\$	0.15781	2:00 p.m. to 4:00 p.m. and 9:00 p.m. to 11:00 p.m.; Every day, including weekends and holidays		
PEAK	\$	0.22594	\$	0.22974	\$	0.23931	4:00 p.m. to 9:00 p.m.; Every day, including weekends and holidays		

PEAK	\$ 0.13977	\$ 0.14357	\$ 0.14955	4:00 p.m. to 9:00 p.m.; Every day, including weekends and holidays
OFF-PEAK	\$ 0.10744	\$ 0.11124	\$ 0.11587	All other hours
SUPER OFF-PEAK	\$ 0.07305	\$ 0.07685	\$ 0.08005	9:00 a.m. to 2:00 p.m.; Every day in March, April, and May only

PART-PEAK

OFF-PEAK

\$

0.09261

0.09196

\$ 0.09609

\$ 0.09544

0.09942

### **Large Commercial**

Non-Residential Generation Rates and Generation Service Cost Comparison

SILICON	VALLEY ENERGY
CLEAN	<b>ENERGY</b>

Non-Residen	tial Generation Rates	and Gen	eratio	11 56	ervice Cos	t Compans	on CLLAIT LITERO
SVCE Rate Schedule	Time of Use Period	Genera	SVCE Generation Rates <sup>1</sup>		SVCE eneration Service <sup>2</sup>	PG&E Generatio Service <sup>3</sup>	n Notes
E-20-S	Summer (May-Oct)						
	PEAK	\$ 0.1	0385	\$	0.10745	\$ 0.1119	12:00 noon to 6:00 p.m. Monday through Friday (except holidays)
	PART-PEAK	\$ 0.1	0385	\$	0.10745	\$ 0.1119	8:30 a.m. to 12:00 noon Monday through Friday AND 6:00 p.m. to 9:30 p.m. Monday through Friday (except holidays)
	OFF-PEAK	\$ 0.0	9817	\$	0.10177	\$ 0.1060	9:30 p.m. to 8:30 a.m. Monday through Friday, and All day Saturday, Sunday, and holidays
	PEAK (kW)	\$ 1	12.73	\$	12.73	\$ 13.2	26
	PART-PEAK (kW)	\$ 1	12.73	\$	12.73	\$ 13.2	26
	Winter (Nov-Apr)						
	PART-PEAK	\$ 0.0	9568	\$	0.09928	\$ 0.1034	8:30 a.m. to 9:30 p.m. Monday through Friday (except holidays)
	OFF-PEAK	\$ 0.0	9500	\$ 0.09860		\$ 0.102	9:30 p.m. to 8:30 a.m. Monday through Friday, All day Saturday, Sunday, and holidays
E-20-P	Summer (May-Oct)						
	PEAK	\$ 0.1	0051	\$	0.10399	\$ 0.1083	12:00 noon to 6:00 p.m. Monday through Friday (except holidays)
	PART-PEAK	\$ 0.1	0051	\$	0.10399	\$ 0.1083	6:00 p.m. to 9:30 p.m. Monday through Friday (except holidays)
	OFF-PEAK	\$ 0.0	9498	\$	0.09846	\$ 0.102	9:30 p.m. to 8:30 a.m. Monday through Friday, and All day Saturday, Sunday, and holidays
	PEAK (kW)	\$ 1	13.67	\$	13.67	\$ 14.2	24
	PART-PEAK (kW) \$ 13.6		13.67	\$ 13.67		\$ 14.2	24
	Winter (Nov-Apr)						

0.10009 8:30 a.m. to 9:30 p.m. Monday through Friday (except holidays)

9:30 p.m. to 8:30 a.m. Monday through Friday, All day Saturday, Sunday, and holidays

PART-PEAK

OFF-PEAK

#### **Large Commercial**

\$ 0.12749

\$ 0.12681

0.13209

0.12389

0.12321

Non-Residential Generation Rates and Generation Service Cost Comparison

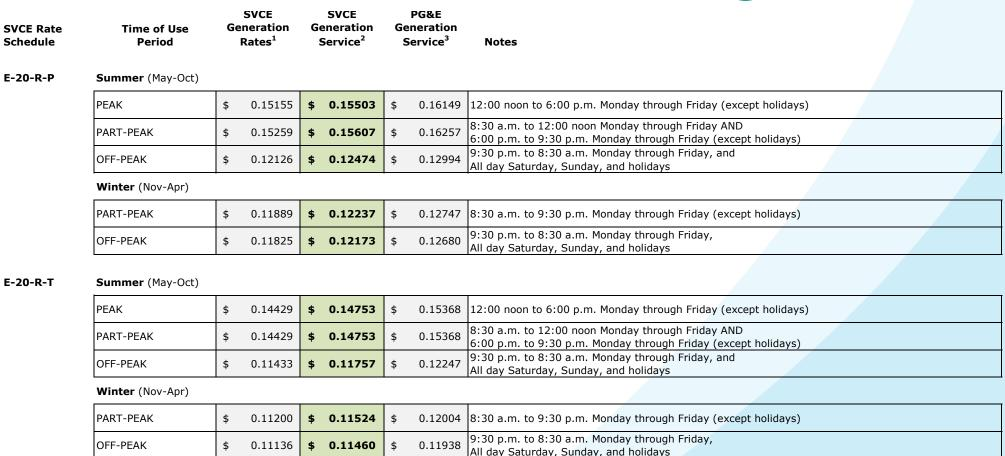


SVCE Rate Schedule	Time of Use Period	SVCE Generation Rates <sup>1</sup>		_	SVCE Generation Service <sup>2</sup>		PG&E eneration Service <sup>3</sup>	Notes	
E-20-T	Summer (May-Oct)								
	PEAK	\$	0.08769	\$	0.09093	\$	0.09472	12:00 noon to 6:00 p.m. Monday through Friday (except holidays)	
	PART-PEAK	\$	0.08769	\$	0.09093	\$		8:30 a.m. to 12:00 noon Monday through Friday AND 6:00 p.m. to 9:30 p.m. Monday through Friday (except holidays)	
	OFF-PEAK	\$	0.08225	\$	0.08549	\$	0.08905	9:30 p.m. to 8:30 a.m. Monday through Friday, and All day Saturday, Sunday, and holidays	
	PEAK (kW)	\$	16.57	\$	16.57	\$	17.26		
	PART-PEAK (kW)	\$	16.57	\$	16.57	\$	17.26		
	Winter (Nov-Apr)								
	PART-PEAK	\$	0.07992	\$	0.08316	\$	0.08662	8:30 a.m. to 9:30 p.m. Monday through Friday (except holidays)	
	OFF-PEAK	\$	0.07928	₩.	0.08252	\$	0.08596	9:30 p.m. to 8:30 a.m. Monday through Friday, All day Saturday, Sunday, and holidays	
E-20-R-S	Summer (May-Oct)								
	PEAK	\$	0.15553	\$	0.15913	\$	0.16576	12:00 noon to 6:00 p.m. Monday through Friday (except holidays)	
	PART-PEAK	\$	0.15553	\$	0.15913	\$		8:30 a.m. to 12:00 noon Monday through Friday AND 6:00 p.m. to 9:30 p.m. Monday through Friday (except holidays)	
	OFF-PEAK	\$	0.12637	\$	0.12997	\$	0.13539	9:30 p.m. to 8:30 a.m. Monday through Friday, and All day Saturday, Sunday, and holidays	
	Winter (Nov-Apr)								

0.13280 8:30 a.m. to 9:30 p.m. Monday through Friday (except holidays)

9:30 p.m. to 8:30 a.m. Monday through Friday, All day Saturday, Sunday, and holidays

#### **Large Commercial**





# **Large Commercial**

Non-Residential Generation Rates and Generation Service Cost Comparison

SVCE Rate Schedule	Time of Use Period			SVCE Generation Service <sup>2</sup>		PG&E eneration Service <sup>3</sup>	Notes	
B-20-S	Summer (Jun-Sep)							
	PEAK	\$	0.16463	\$	0.16823	\$	0.17524	4:00 p.m. to 9:00 p.m.; Every day, including weekends and holidays
	PART-PEAK	\$	0.12780	\$	0.13140	\$	0.13687	2:00 p.m. to 4:00 p.m. and 9:00 p.m. to 11:00 p.m.; Every day, including weekends and holidays
	OFF-PEAK	\$	0.09871	\$	0.10231	\$	0.10657	All other hours
	PEAK (kW)	\$	19.34	\$	19.34	\$	20.15	
	PART-PEAK (kW)	\$	2.80	\$	2.80	\$	2.92	
	Winter (Oct-May)							
	PEAK	\$	0.14268	\$	0.14628	\$	0.15238	4:00 p.m. to 9:00 p.m.; Every day, including weekends and holidays
	OFF-PEAK	\$	0.09848	\$	0.10208	\$	0.10633	All other hours
	SUPER OFF-PEAK	\$	0.03925	\$	0.04285	\$	0.04464	9:00 a.m. to 2:00 p.m.; Every day in March, April, and May only
	PEAK (kW)	\$	2.47	\$	2.47	\$	2.57	
		•				•		
B-20-P	Summer (Jun-Sep)							

PEAK	\$ 0.16102	₩	0.16450	\$ 0.17135	4:00 p.m. to 9:00 p.m.; Every day, including weekends and holidays
PART-PEAK	\$ 0.12141	\$	0.12489	\$ 0.13009	2:00 p.m. to 4:00 p.m. and 9:00 p.m. to 11:00 p.m.; Every day, including weekends and holidays
OFF-PEAK	\$ 0.09379	\$	0.09727	\$ 0.10132	All other hours
PEAK (kW)	\$ 21.64	\$	21.64	\$ 22.54	
PART-PEAK (kW)	\$ 2.98	\$	2.98	\$ 3.10	

#### Winter (Oct-May)

PEAK	\$ 0.13581	\$ 0.13929	\$ 0.14509	4:00 p.m. to 9:00 p.m.; Every day, including weekends and holidays
OFF-PEAK	\$ 0.09385	\$ 0.09733	\$ 0.10139	All other hours
SUPER OFF-PEAK	\$ 0.03434	\$ 0.03782	\$ 0.03940	9:00 a.m. to 2:00 p.m.; Every day in March, April, and May only
PEAK (kW)	\$ 2.49	\$ 2.49	\$ 2.59	





## **Large Commercial**

Non-Residential Generation Rates and Generation Service Cost Comparison

Period	SVCE Generation Rates <sup>1</sup>			eneration Service <sup>2</sup>	PG&E Generation Service <sup>3</sup>		Notes		
Summer (Jun-Sep)									
PEAK	\$	0.13904	₩	0.14228	\$	0.14821	4:00 p.m. to 9:00 p.m.; Every day, including weekends and holidays		
ART-PEAK	\$	0.11415	\$	0.11739	\$	0.12228	2:00 p.m. to 4:00 p.m. and 9:00 p.m. to 11:00 p.m.; Every day, including weekends and holidays		
)FF-PEAK	\$	0.08638	\$	0.08962	\$	0.09335	All other hours		
PEAK (kW)	\$	22.58	\$	22.58	\$	23.52			
PART-PEAK (kW)	\$	5.39	\$	5.39	\$	5.61			
Winter (Oct-May)		•			•				
PEAK	\$	0.13236	\$	0.13560	\$	0.14125	4:00 p.m. to 9:00 p.m.; Every day, including weekends and holidays		
)FF-PEAK	\$	0.08212	\$	0.08536	\$	0.08892	All other hours		
SUPER OFF-PEAK	\$	0.03195	\$	0.03519	\$	0.03666	9:00 a.m. to 2:00 p.m.; Every day in March, April, and May only		
PEAK (kW)	\$	3.01	\$	3.01	\$	3.14			
)	EAK  ART-PEAK  FF-PEAK  EAK (kW)  ART-PEAK (kW)  Jinter (Oct-May)  EAK  FF-PEAK  UPER OFF-PEAK	FART-PEAK \$  FF-PEAK \$  EAK (kW) \$  ART-PEAK (kW) \$  Vinter (Oct-May)  EAK \$  FF-PEAK \$  UPER OFF-PEAK \$	\$ 0.13904  ART-PEAK \$ 0.11415  FF-PEAK \$ 0.08638  EAK (kW) \$ 22.58  ART-PEAK (kW) \$ 5.39  Jinter (Oct-May)  EAK \$ 0.13236  FF-PEAK \$ 0.08212  UPER OFF-PEAK \$ 0.03195	\$ 0.13904 \$ ART-PEAK \$ 0.11415 \$ FF-PEAK \$ 0.08638 \$ ART-PEAK \$ 0.08638 \$ ART-PEAK (kW) \$ 22.58 \$ ART-PEAK (kW) \$ 5.39 \$ ART-PEAK (kW) \$ 5.39 \$ ART-PEAK \$ 0.13236 \$ FF-PEAK \$ 0.08212 \$ ART-PEAK \$ 0.03195 \$ ART-PEAK \$ 0.03195 \$	\$ 0.13904 \$ 0.14228  ART-PEAK \$ 0.11415 \$ 0.11739  FF-PEAK \$ 0.08638 \$ 0.08962  EAK (kW) \$ 22.58 \$ 22.58  ART-PEAK (kW) \$ 5.39 \$ 5.39  Vinter (Oct-May)  EAK \$ 0.13236 \$ 0.13560  FF-PEAK \$ 0.08212 \$ 0.08536  UPER OFF-PEAK \$ 0.03195 \$ 0.03519	\$ 0.13904 \$ 0.14228 \$  ART-PEAK \$ 0.11415 \$ 0.11739 \$  FF-PEAK \$ 0.08638 \$ 0.08962 \$  EAK (kW) \$ 22.58 \$ 22.58 \$  ART-PEAK (kW) \$ 5.39 \$ 5.39 \$  Jinter (Oct-May)  EAK \$ 0.13236 \$ 0.13560 \$  FF-PEAK \$ 0.08212 \$ 0.08536 \$  UPER OFF-PEAK \$ 0.03195 \$ 0.03519 \$	\$ 0.13904 \$ 0.14228 \$ 0.14821  ART-PEAK \$ 0.11415 \$ 0.11739 \$ 0.12228  FF-PEAK \$ 0.08638 \$ 0.08962 \$ 0.09335  EAK (kW) \$ 22.58 \$ 22.58 \$ 23.52  ART-PEAK (kW) \$ 5.39 \$ 5.39 \$ 5.61  Vinter (Oct-May)  EAK \$ 0.13236 \$ 0.13560 \$ 0.14125  FF-PEAK \$ 0.08212 \$ 0.08536 \$ 0.08892  UPER OFF-PEAK \$ 0.03195 \$ 0.03519 \$ 0.03666		

#### B-20-R-S / 20-ST-S

# B-Summer (Jun-Sep)

PEAK	\$ 0.27679	\$ 0.28039	\$ 0.29207	4:00 p.m. to 9:00 p.m.; Every day, including weekends and holidays
PART-PEAK	\$ 0.14935	\$ 0.15295	\$ 0.15932	2:00 p.m. to 4:00 p.m. and 9:00 p.m. to 11:00 p.m.; Every day, including weekends and holidays
OFF-PEAK	\$ 0.11339	\$ 0.11699	\$ 0.12186	All other hours
Winter (Oct-May)				
PEAK	\$ 0.15524	\$ 0.15884	\$ 0.16546	4:00 p.m. to 9:00 p.m.; Every day, including weekends and holidays
OFF-PEAK	\$ 0.11326	\$ 0.11686	\$ 0.12173	All other hours
SUPER OFF-PEAK	\$ 0.07894	\$ 0.08254	\$ 0.08598	9:00 a.m. to 2:00 p.m.; Every day in March, April, and May only



#### **Large Commercial**

Non-Residential Generation Rates and Generation Service Cost Comparison

SVCE Rate Schedule	Time of Use Period	SVCE Generation Rates <sup>1</sup>		SVCE eneration Service <sup>2</sup>	PG&E Generation Service <sup>3</sup>		Notes
B-20-R-P / 20-ST-P	B- Summer (Jun-Sep)						
	PEAK	\$	0.26550	\$ 0.26898	\$	0.28019	4:00 p.m. to 9:00 p.m.; Every day, including weekends and holidays
	PART-PEAK	\$	0.14176	\$ 0.14524	\$	0.15129	2:00 p.m. to 4:00 p.m. and 9:00 p.m. to 11:00 p.m.; Every day, including weekends and holidays
	OFF-PEAK	\$	0.10845	\$ 0.11193	\$	0.11659	All other hours
	Winter (Oct-May)						
	PEAK	\$	0.14696	\$ 0.15044	\$	0.15671	4:00 p.m. to 9:00 p.m.; Every day, including weekends and holidays
	OFF-PEAK	\$	0.10849	\$ 0.11197	\$	0.11664	All other hours
	SUPER OFF-PEAK	\$	0.07417	\$ 0.07765	\$	0.08089	9:00 a.m. to 2:00 p.m.; Every day in March, April, and May only

#### B-20-R-T / 20-ST-T

# B-Summer (Jun-Sep)

SUPER OFF-PEAK

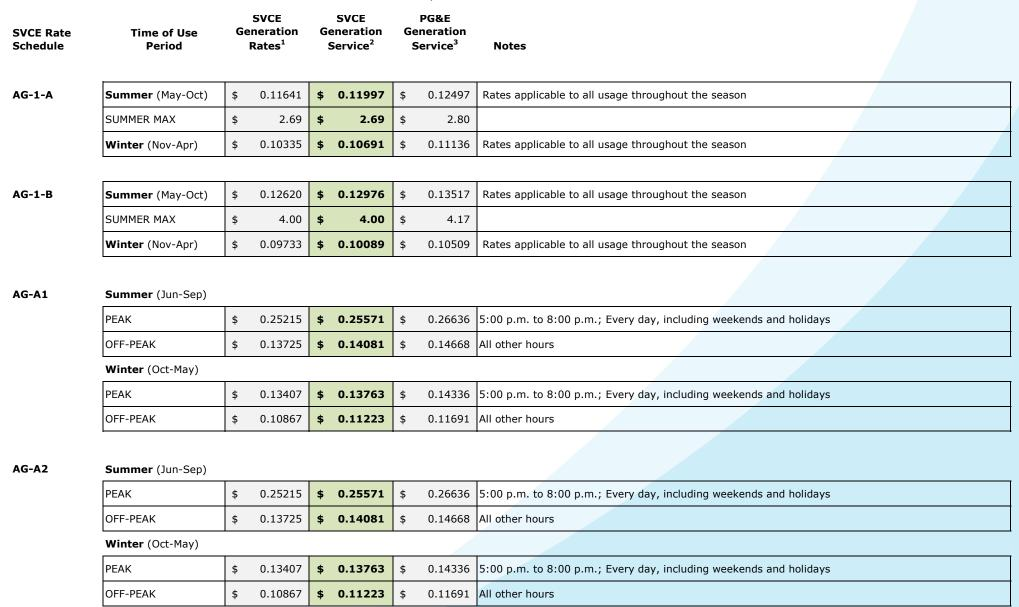
0.06624

0.06948

PEAK	\$ 0.26265	\$ 0.26589	\$ 0.27697	4:00 p.m. to 9:00 p.m.; Every day, including weekends and holidays
PART-PEAK	\$ 0.14878	\$ 0.15202	\$ 0.15835	2:00 p.m. to 4:00 p.m. and 9:00 p.m. to 11:00 p.m.; Every day, including weekends and holidays
OFF-PEAK	\$ 0.10054	\$ 0.10378	\$ 0.10810	All other hours
Winter (Oct-May)				
PEAK	\$ 0.14862	\$ 0.15186	\$ 0.15819	4:00 p.m. to 9:00 p.m.; Every day, including weekends and holidays
OFF-PEAK	\$ 0.09773	\$ 0.10097	\$ 0.10518	All other hours

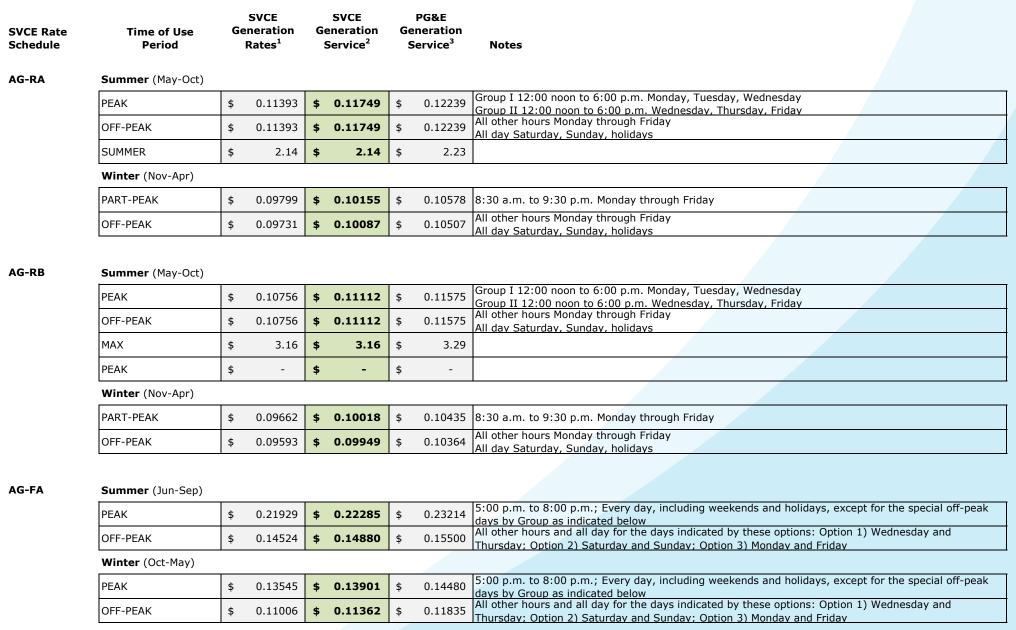
0.07238 9:00 a.m. to 2:00 p.m.; Every day in March, April, and May only

#### **Agriculture**





#### Agriculture



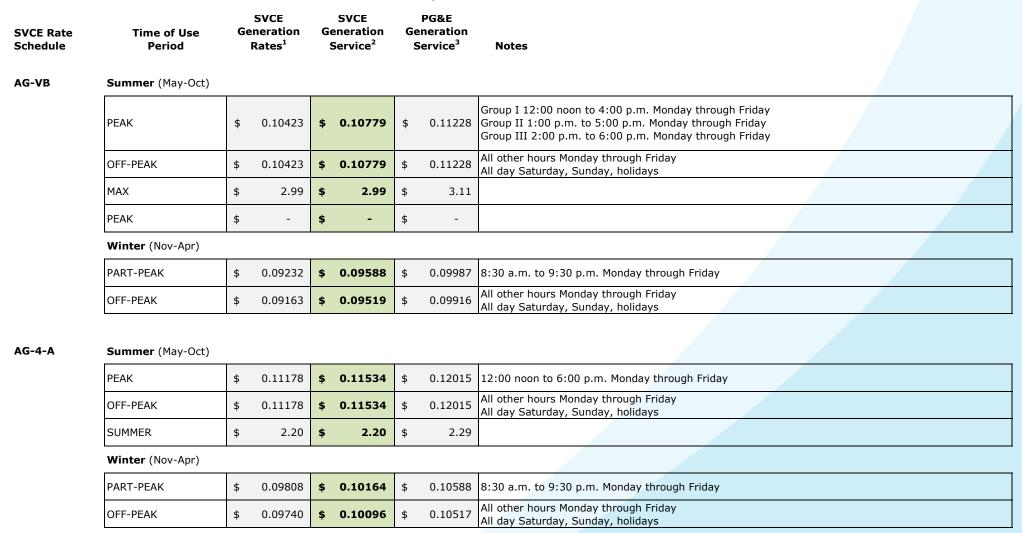




#### **Agriculture**

SVCE Rate Schedule	Time of Use Period	Ge	SVCE eneration Rates <sup>1</sup>	SVCE eneration Service <sup>2</sup>	Gen	PG&E neration ervice <sup>3</sup>	Notes
AG-FB	Summer (Jun-Sep)						
	PEAK	\$	0.23732	\$ 0.24088	\$	0.25092	5:00 p.m. to 8:00 p.m.; Every day, including weekends and holidays, except for the special off-peak days by Group as indicated below
	OFF-PEAK	\$	0.15927	\$ 0.16283	\$	0.16961	All other hours and all day for the days indicated by these options: Option 1) Wednesday and Thursday; Option 2) Saturday and Sunday; Option 3) Monday and Friday
	Winter (Oct-May)						
	PEAK	\$	0.14769	\$ 0.15125	\$	0.15/55	5:00 p.m. to 8:00 p.m.; Every day, including weekends and holidays, except for the special off-peak days by Group as indicated below
	OFF-PEAK	\$	0.12230	\$ 0.12586	\$	0.13110	All other hours and all day for the days indicated by these options: Option 1) Wednesday and Thursday; Option 2) Saturday and Sunday; Option 3) Monday and Friday
AG-FC	Summer (Jun-Sep)						
	PEAK	\$	0.13941	\$ 0.14297	\$		5:00 p.m. to 8:00 p.m.; Every day, including weekends and holidays, except for the special off-peak days by Group as indicated below
	OFF-PEAK	\$	0.11060	\$ 0.11416	\$	0.11802	All other hours and all day for the days indicated by these options: Option 1) Wednesday and Thursday: Option 2) Saturday and Sunday: Option 3) Monday and Friday
	MAX	\$	17.24	\$ 17.24	\$	17.96	
	Winter (Oct-May)						
	PEAK	\$	0.12557	\$ 0.12913	\$	0.13451	5:00 p.m. to 8:00 p.m.; Every day, including weekends and holidays, except for the special off-peak days by Group as indicated below
	OFF-PEAK	\$	0.10018	\$ 0.10374	\$	0.10806	All other hours and all day for the days indicated by these options: Option 1) Wednesday and Thursday; Option 2) Saturday and Sunday; Option 3) Monday and Friday
AG-VA	Summer (May-Oct)						
	PEAK	\$	0.11033	\$ 0.11389	\$		Group I 12:00 noon to 4:00 p.m. Monday through Friday Group II 1:00 p.m. to 5:00 p.m. Monday through Friday Group III 2:00 p.m. to 6:00 p.m. Monday through Friday
	OFF-PEAK	\$	0.11033	\$ 0.11389	\$	0.11864	All other hours Monday through Friday All day Saturday, Sunday, holidays
	SUMMER	\$	2.25	\$ 2.25	\$	2.34	
	Winter (Nov-Apr)						
	PART-PEAK	\$	0.09571	\$ 0.09927	\$		8:30 a.m. to 9:30 p.m. Monday through Friday
	OFF-PEAK	\$	0.09503	\$ 0.09859	\$	0.10270	All other hours Monday through Friday All day Saturday, Sunday, holidays

#### **Agriculture**





#### **Agriculture**

SVCE

\$ 0.09557

\$ 0.09489

0.09884

PG&E

Non-Residential Generation Rates and Generation Service Cost Comparison

\$

\$

0.09201

0.09133

PART-PEAK

OFF-PEAK

SVCE

SVCE Rate Schedule	Time of Use Period	Generation Rates <sup>1</sup>		Generation Service <sup>2</sup>		Generati Service	
AG-4-B	Summer (May-Oct)						
	PEAK	\$	\$ 0.12627		0.12983	\$ 0.13!	12:00 noon to 6:00 p.m. Monday through Friday
	OFF-PEAK	\$	0.12627	\$	0.12983	\$ 0.13	All other hours Monday through Friday All day Saturday, Sunday, holidays
	MAX	\$	4.00	\$	4.00	\$ 4	1.17
	PEAK	\$	-	\$	-	\$	-
	Winter (Nov-Apr)						
	PART-PEAK	\$	0.11284	\$	0.11640	\$ 0.12	8:30 a.m. to 9:30 p.m. Monday through Friday
	OFF-PEAK	\$	0.11218	\$	0.11574	\$ 0.120	All other hours Monday through Friday All day Saturday, Sunday, holidays
AG-4-C	Summer (May-Oct)						
	PEAK	\$	0.10525	\$	0.10881	\$ 0.113	12:00 noon to 6:00 p.m. Monday through Friday
	PART-PEAK	\$	0.10525	\$	0.10881	\$ 0.113	6:00 p.m. to 9:30 p.m. Monday through Friday
	OFF-PEAK	\$	0.09449	\$	0.09805	\$ 0.102	9:30 p.m. to 8:30 a.m. Monday through Friday All day Saturday, Sunday, holidays
	PEAK	\$	4.22	\$	4.22	\$ 4	1.40
	PART-PEAK	\$	4.22	\$	4.22	\$ 4	1.40
	Winter (Nov-Apr)						

0.09955 8:30 a.m. to 9:30 p.m. Monday through Friday

All other hours Monday through Friday

All day Saturday, Sunday, holidays



# **Agriculture**



Non-Residential Generation Rates and Generation Service Cost Comparison

SVCE Rate Schedule	Time of Use Period	SVCE eneration Rates <sup>1</sup>	SVCE eneration Service <sup>2</sup>	PG&E eneration Service <sup>3</sup>	Notes
AG-B	Summer (Jun-Sep)				
	PEAK	\$ 0.26843	\$ 0.27199	\$ 0.28332	5:00 p.m. to 8:00 p.m.; Every day, including weekends and holidays
	OFF-PEAK	\$ 0.15028	\$ 0.15384	\$ 0.16025	All other hours
	Winter (Oct-May)				
	PEAK	\$ 0.14515	\$ 0.14871	\$ 0.15491	5:00 p.m. to 8:00 p.m.; Every day, including weekends and holidays
	OFF-PEAK	\$ 0.12000	\$ 0.12356	\$ 0.12871	All other hours
AG-5-A	Summer (May-Oct)				
	PEAK	\$ 0.11849	\$ 0.12205	\$ 0.12714	12:00 noon to 6:00 p.m. Monday through Friday
	OFF-PEAK	\$ 0.11849	\$ 0.12205	\$	All other hours Monday through Friday All day Saturday, Sunday, holidays
	SUMMER	\$ 6.07	\$ 6.07	\$ 6.32	

# Winter (Nov-Apr)

PART-PEAK	\$ 0.10671	\$ 0.11027	\$ 0.11486	8:30 a.m. to 9:30 p.m. Monday through Friday
OFF-PEAK	\$ 0.10602	\$ 0.10958	\$ 11 11415	All other hours Monday through Friday All day Saturday, Sunday, holidays

OFF-PEAK

#### **Agriculture**

Non-Residential Generation Rates and Generation Service Cost Comparison

0.08605

\$ 0.08961

0.09334

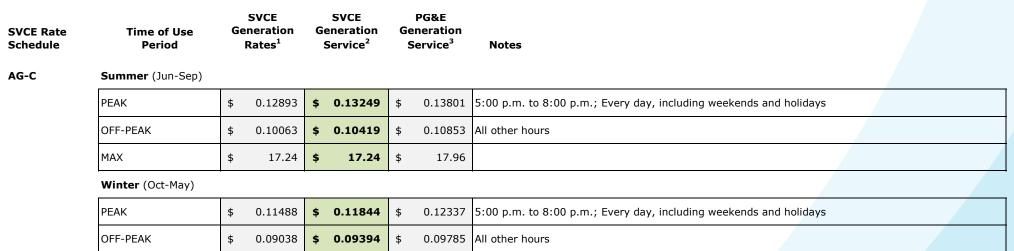
SVCE Rate Schedule	Time of Use Period	SVCE Generation Rates <sup>1</sup>		_	SVCE eneration Service <sup>2</sup>	PG: Gener Serv	ration	Notes
AG-5-B	Summer (May-Oct)							
	PEAK	\$	0.11440	\$	0.11796	\$ 0.	.12287	12:00 noon to 6:00 p.m. Monday through Friday
	OFF-PEAK	\$	0.11440	\$	0.11796	\$ 0.		All other hours Monday through Friday All day Saturday, Sunday, holidays
	MAX	\$	7.77	\$	7.77	\$	8.09	
	PEAK	\$	-	\$	-	\$	-	
	Winter (Nov-Apr)							
	PART-PEAK	\$	0.10246	\$	0.10602	\$ 0.	.11044	8:30 a.m. to 9:30 p.m. Monday through Friday
	OFF-PEAK	\$	0.10181	\$	0.10537	\$ 0.		All other hours Monday through Friday All day Saturday, Sunday, holidays
AG-5-C	Summer (May-Oct)							
	PEAK	\$	0.09504	\$	0.09860	\$ 0.	.10271	12:00 noon to 6:00 p.m. Monday through Friday
	PART-PEAK	\$	0.09504	\$	0.09860	\$ 0.	.102/1	8:30 a.m. to 12:00 p.m. Monday through Friday AND 6:00 p.m. to 9:30 p.m. Monday through Friday
	OFF-PEAK	\$	0.08921	\$	0.09277	\$ 0.	HANNA	9:30 p.m. to 8:30 a.m. Monday through Friday All day Saturday, Sunday, holidays
	PEAK	\$	8.72	\$	8.72	\$	9.08	
	PART-PEAK	\$	8.72	\$	8.72	\$	9.08	
	Winter (Nov-Apr)							
	PART-PEAK	\$	0.08673	\$	0.09029	\$ 0.	.09405	8:30 a.m. to 9:30 p.m. Monday through Friday

All other hours Monday through Friday

All day Saturday, Sunday, holidays



#### **Agriculture**





Standby

SVCE Rate Schedule	Time of Use Period		SVCE eneration Rates <sup>1</sup>		SVCE eneration Service <sup>2</sup>	PG&E Generation Service <sup>3</sup>	Notes
STOUS	Summer (May-Oct)						
	PEAK	\$	0.15543	\$	0.15823	\$ 0.1648	12:00 noon to 6:00 p.m. Monday through Friday (except holidays)
	PART-PEAK	\$	0.12860	\$	0.13140	\$ 0.1368	8:30 a.m. to 12:00 noon AND 6:00 p.m. to 9:30 p.m. Monday through Friday (except holidays)
	OFF-PEAK	\$	0.09347	\$	0.09627	\$ 0.1002	9:30 p.m. to 8:30 a.m. Monday through Friday All Day Saturday, Sunday, and holidays
	Reservation (kW)	\$	0.65	\$	0.65	\$ 0.68	
	Winter (Nov-Apr)	•					
	PART-PEAK	\$	0.13287	\$	0.13567	\$ 0.1413	8:30 a.m. to 9:30 p.m. Monday through Friday (except holidays)
	OFF-PEAK	\$	0.10566	₩-	0.10846	\$ 0.1129	9:30 p.m. to 8:30 a.m. Monday through Friday All Day Saturday, Sunday and holidays
	Reservation (kW)	\$	0.65	\$	0.65	\$ 0.68	3
STOUP	Summer (May-Oct)						
	PEAK	\$	0.15543	\$	0.15823	\$ 0.1648	12:00 noon to 6:00 p.m. Monday through Friday (except holidays)
	PART-PEAK	\$	0.12860	\$	0.13140	\$ 0.1368	8:30 a.m. to 12:00 noon AND 6:00 p.m. to 9:30 p.m.  Monday through Friday (except holidays)
	OFF-PEAK	\$	0.09347	\$	0.09627	\$ 0.1002	9:30 p.m. to 8:30 a.m. Monday through Friday All Day Saturday, Sunday, and holidays
	Reservation (kW)	\$	0.65	\$	0.65	\$ 0.68	3
	Winter (Nov-Apr)						
	PART-PEAK	\$	0.13287	\$	0.13567	\$ 0.1413	8:30 a.m. to 9:30 p.m. Monday through Friday (except holidays)
	OFF-PEAK	\$	0.10566	\$	0.10846	\$ 0.1129	9:30 p.m. to 8:30 a.m. Monday through Friday All Day Saturday, Sunday and holidays
	Reservation (kW)	\$	0.65	\$	0.65	\$ 0.68	3





Standby

Non-Residential Generation Rates and Generation Service Cost Comparison

SVCE Rate Schedule	Time of Use Period		SVCE eneration Rates <sup>1</sup>		SVCE eneration Service <sup>2</sup>	Gen	G&E eration rvice <sup>3</sup>	Notes
STOUT	Summer (May-Oct)							
	PEAK	\$	0.12636	\$	0.12916	\$	0.13454	12:00 noon to 6:00 p.m. Monday through Friday (except holidays)
	PART-PEAK	\$	0.10432	\$	0.10712	\$	0.11158	8:30 a.m. to 12:00 noon AND 6:00 p.m. to 9:30 p.m. Monday through Friday (except holidays)
	OFF-PEAK	\$	0.07515	\$	0.07795	\$		9:30 p.m. to 8:30 a.m. Monday through Friday All Day Saturday, Sunday, and holidays
	Reservation (kW)	\$	0.54	\$	0.54	\$	0.56	
	Winter (Nov-Apr)	•		•		•	•	
	PART-PEAK	\$	0.10778	\$	0.11058	\$	0.11519	8:30 a.m. to 9:30 p.m. Monday through Friday (except holidays)
	OFF-PEAK	\$	0.08539	\$	0.08819	\$		9:30 p.m. to 8:30 a.m. Monday through Friday All Day Saturday, Sunday and holidays
	Reservation (kW)	\$	0.54	\$	0.54	\$	0.56	

#### **S-B-S** Summer (Jun-Sep)

PEAK	\$ 0.12583	\$ 0.12863	\$ 0.13399	4:00 p.m. to 9:00 p.m.; Every day, including weekends and holidays
PART-PEAK	\$ 0.11403	\$ 0.11683	\$ 0.12170	2:00 p.m. to 4:00 p.m. and 9:00 p.m. to 11:00 p.m.; Every day, including weekends and holidays
OFF-PEAK	\$ 0.10091	\$ 0.10371	\$ 0.10803	All other hours
Reservation (kW)	\$ 0.99	\$ 0.99	\$ 1.03	

#### Winter (Oct-May)

PEAK	\$ 0.12111	\$ 0.12391	\$ 0.12907	4:00 p.m. to 9:00 p.m.; Every day, including weekends and holidays
OFF-PEAK	\$ 0.10202	\$ 0.10482	\$ 0.10919	All other hours
SUPER OFF-PEAK	\$ 0.05964	\$ 0.06244	\$ 0.06504	9:00 a.m. to 2:00 p.m.; Every day in March, April, and May only
Reservation (kW)	\$ 0.99	\$ 0.99	\$ 1.03	

Standby

Non-Residential Generation Rates and Generation Service Cost Comparison

•	Time of Use Period	G	SVCE eneration Rates <sup>1</sup>	SVCE eneration Service <sup>2</sup>	PG&E Generation Service <sup>3</sup>	n Notes
	Summer (Jun-Sep)					
	PEAK	\$	0.12583	\$ 0.12863	\$ 0.1339	4:00 p.m. to 9:00 p.m.; Every day, including weekends and holidays
	PART-PEAK	\$	0.11403	\$ 0.11683	\$ 0.1217	2:00 p.m. to 4:00 p.m. and 9:00 p.m. to 11:00 p.m.; Every day, including weekends and holidays
	OFF-PEAK	\$	0.10091	\$ 0.10371	\$ 0.1080	3 All other hours
	Reservation (kW)	\$	0.99	\$ 0.99	\$ 1.0	3
	Winter (Oct-May)					
	PEAK	\$	0.12111	\$ 0.12391	\$ 0.1290	4:00 p.m. to 9:00 p.m.; Every day, including weekends and holidays
	OFF-PEAK	\$	0.10202	\$ 0.10482	\$ 0.1091	9 All other hours
	SUPER OFF-PEAK	\$	0.05964	\$ 0.06244	\$ 0.0650	9:00 a.m. to 2:00 p.m.; Every day in March, April, and May only
	Reservation (kW)	\$	0.99	\$ 0.99	\$ 1.0	3

#### **S-B-T Summer** (Jun-Sep)

PEAK	\$ 0.11543	\$	0.11823	\$ 0.12316	4:00 p.m. to 9:00 p.m.; Every day, including weekends and holidays
PART-PEAK	\$ 0.10394	₩-	0.10674	\$ 0.11119	2:00 p.m. to 4:00 p.m. and 9:00 p.m. to 11:00 p.m.; Every day, including weekends and holidays
OFF-PEAK	\$ 0.09116	\$	0.09396	\$ 0.09787	All other hours
Reservation (kW)	\$ 0.50	\$	0.50	\$ 0.52	

#### Winter (Oct-May)

PEAK	\$ 0.11092	\$ 0.11372	\$ 0.11846	4:00 p.m. to 9:00 p.m.; Every day, including weekends and holidays
OFF-PEAK	\$ 0.09235	\$ 0.09515	\$ 0.09911	All other hours
SUPER OFF-PEAK	\$ 0.04989	\$ 0.05269	\$ 0.05489	9:00 a.m. to 2:00 p.m.; Every day in March, April, and May only
Reservation (kW)	\$ 0.50	\$ 0.50	\$ 0.52	



#### Lighting



Non-Residential Generation Rates and Generation Service Cost Comparison

SVCE Rate Schedule	Time of Use Period	SVCE Generation Rates <sup>1</sup>	SVCE Generation Service <sup>2</sup>	PG&E Generation Service <sup>3</sup>	Notes
LS-1, LS-2, LS-3, OL-1	Year-round	\$ 0.11900	\$ 0.12228	\$ 0.12737	Rates applicable to all usage throughout the year
TC-1	Year-round	\$ 0.12877	\$ 0.13260	\$ 0.13813	Rates applicable to all usage throughout the year
GreenPrime			+ \$ 0.00800		Same as applicable rate, with \$0.008/kWh adder for 100% Renewable energy

DAYLIGHT SAVING TIME ADJUSTMENT: The time periods shown above will begin and end one hour later for the period between the second Sunday in March and the first Sunday in April, and for the period between the last Sunday in October and the first Sunday in November.

HOLIDAYS: Holidays, for the purpose of this rate schedule, are New Year's Day, President's Day, Memorial Day, Independence Day, Labor Day, Veterans Day, Thanksgiving Day and Christmas Day. The dates will be those on which holidays are legally observed.

<sup>&</sup>lt;sup>1</sup> SVCE Generation Rates, without added PG&E fees, effective 1/1/2023

<sup>&</sup>lt;sup>2</sup> SVCE Generation Service reflects our price for Generation, with added PG&E fees (PCIA and Franchise Fees), effective 1/1/2023

<sup>3</sup> PG&E Generation service rate effective 1/1/2023